# Systemic risk in a mean-field model of interbank lending with self-exciting shocks

Anastasia Borovykh\* Andrea Pascucci<sup>†</sup> Stefano La Rovere<sup>‡</sup>

June 8, 2018

#### Abstract

In this paper we consider a mean-field model of interacting diffusions for the monetary reserves in which the reserves are subjected to a self- and cross-exciting shock. This is motivated by the financial acceleration and fire sales observed in the market. We derive a mean-field limit using a weak convergence analysis and find an explicit measure-valued process associated with a large interbanking system. We define systemic risk indicators and derive, using the limiting process, several law of large numbers results and verify these numerically. We conclude that self-exciting shocks increase the systemic risk in the network and their presence in interbank networks should not be ignored.

Keywords: Systemic risk, Hawkes process, interacting jump diffusion, interbank lending, weak convergence

# 1 Introduction

An important financial issue is understanding the risk in financial systems with interacting entities. Many previous research focuses on contagion through interbank lending agreements, however contagion can occur through multiple other channels, e.g. linked balance sheets that may result in fire sales (see e.g. Capponi and Larsson [7] and Chen et al. [9]) and the so-called financial acceleration. In Cont et al. [10] the authors argue that one should not ignore the compounded effect of both correlated market events and default contagion, since it can make the network considerably more vulnerable to default cascades. Motivated by the above mentioned research, we choose to model the effects of the self-exciting fire sales as well as the financial acceleration by including a self- and cross-exciting Hawkes process, as introduced in Hawkes [21], in the dynamics for the monetary reserve of the bank and combine this with the default propagation through interbank lending agreements to study the robustness of the network.

Modelling the financial network can be done using a so-called mean-field model. Here the matrix of interbank borrowing/lending activities is exogenously specified and the dynamics of the banks' monetary reserves depend on stochastic idiosyncratic events and on an interaction term, modelled through an empirical

<sup>\*</sup>Dipartimento di Matematica, Università di Bologna, Bologna, Italy. e-mail: anastasia.borovykh2@unibo.it

<sup>†</sup>Dipartimento di Matematica, Università di Bologna, Bologna, Italy. e-mail: andrea.pascucci@unibo.it

<sup>&</sup>lt;sup>‡</sup>NIER Ingegneria, Bologna, Italy. **e-mail**: s.larovere@niering.it

distribution of the system states, which captures the type of interaction with the other nodes in the system. One way of studying these interacting systems is by investigating the behaviour of the system as the number of nodes approaches infinity (i.e. propagation of chaos). In Bo and Capponi [4] the authors consider an interacting model of the monetary reserve processes where the drift term represents interbank short-time lending and the monetary reserve is additionally subjected to a banking sector indicator which drives additional in-/out-flows of cash. By means of a detailed weak-convergence analysis they conclude that the underlying limit state process has purely diffusive dynamics and the contribution of the banking sector jump process is reflected only in the drift. In Nadtochiy and Shkolnikov [23] the authors use the mean-field approach with an interaction through hitting times in estimating systemic failure.

The large limit behavior of a system has also been studied in a portfolio setting. By means of a weak converence analysis of Giesecke et al. [17] study the behavior of the default intensity in a large portfolio where the intensity is subjected to additional sources of clustering through exposure to a systematic risk factor and a contagion term. The law of large numbers (LLN) result is proven under the assumption that the systematic risk vanishes in the large-portfolio limit. In Giesecke et al. [18] the authors extend the previous result for general diffusion dynamics for the systemic risk factor without the vanishing assumption, producing a stochastic PDE for this density in the limit, as opposed to a PDE. In Spiliopoulos et al. [28] the LLN result is extended by proving a central limit theorem (CLT) in a similar setting, thus quantifying the fluctuations of the empirical measure (and thereby also the loss from default) around its large portfolio limits. In Bush et al. [6] the large portfolio limit for assets following a correlated diffusion is shown to approach a measure whose density satisfies an SPDE, while in Hambly and Kolliopoulos [20] a similar result is proven for a stochastic volatility model for the asset price. Finally, Sirignano and Giesecke [26] and Sirignano et al. [27] use mean-field and large portfolio approximation methods for the analysis of large pools of loans.

The aim of our paper is to investigate the systemic risk in a network when incorporating both selfand cross-exciting shocks as well as interbank lending in the monetary reserve process of the bank. The excitement comes from the effect that past movements in both the asset value of the bank itself as well as that of its neighbors have on the current variations in its asset value. These effects are modelled using a Hawkes process. Self-exciting processes have previously been used in portfolio credit risk computation from a top-down approach, see Aït-Sahalia et al. [1], Errais et al. [15] and Cvitanić et al. [12]. In this work we model the monetary reserve process of a bank through a mean-field interaction diffusion with an additional Hawkes distributed jump term. We study the behavior of the system as the number of nodes approaches infinity by deriving the weak limit of the empirical measure of this interacting system.

In particular our convergence result is based on the analysis of Delattre et al. [14], where the authors show that the intensity of a Hawkes process in the limit of a fully connected network tends to behave as that of a non-homogeneous Poisson process. We show that the underlying limit process for the monetary reserves of the nodes has purely diffusive dynamics and the effect of the Hawkes process is reflected in a time-dependent drift coefficient. Then we define several risk indicators and use the weak convergence analysis to derive the law of large numbers approximations to explicitly show the effects of the Hawkes process on the risk in a large interbank network. In the numerical section we then compare the LLN approximations with the actual values simulated through a Monte-Carlo method and conclude that in a model of interbank networks, the

default risk is indeed higher when we incorporate the self- and cross-exciting shocks.

The rest of the paper is structured as follows: in Section 2 we define the Hawkes process and give a motivation for incorporating it in the interbank network. In Section 3 we introduce the mean-field model for the log-monetary reserve process and study through simulations the effects of incorporating the self-exciting jump intensity and in particular compare it to the independent Poisson intensity. In Section 4 we derive the weak convergence of the empirical mean of monetary reserves, explicitly characterize the weak limit measure-valued process and provide several results for extensions of the model. Finally, in Section 5 we derive several measures of systemic risk in the network and numerically validate the accuracy of the derived limiting process.

# 2 The framework

#### 2.1 Motivation

A known source of systemic risk in financial networks is the propagation of default due to interbank exposures such as loans, where the failure of a borrowing node to repay its loans, may consequently cause a loss in liquidity of the lenders as well, in this way propagating the default through the network. Besides interbank exposures, another common cause of default propagation are fire sales. If one institution decides to liquidate a large part of its assets, depressing the price, this causes a loss at the institutions holding the same assets, creating a *cross-exciting* spiral across the institutions. Therefore, institutions that do not have mutual counterparty exposure can still suffer financial distress if they have holdings of common assets on their balance sheets. As illustrated by Glasserman and Young [19], the effects from these so-called fire sales can be even greater than the contagion effects due to counterparty exposures.

A self-exciting effect present in financial networks is known as financial acceleration and refers to the fact that current variations in the asset side of the balance sheet depend on past variations in the assets themselves. In other words, a shock affecting the banks portfolio can cause creditors to claim their funds back or tighten the credit conditions, in this way causing an additional shock for the bank.

As has been mentioned in Cont et al. [10], while interbank lending itself may not be a significant cause of default propagation, it is important to account for both the correlated effects of default contagion through lending agreements as well as exposure to common market events. Here, we choose to model the correlated effects of the fire sales, financial acceleration and the interbank lending structure on both the default propagation as well as overall loss in the network through a Hawkes counting process. The shocks affecting the portfolio of the institution arrive conditional on the infinite history of previous shocks to both the institutions own assets as well as those of the other nodes in the network provided that they share common assets.

#### 2.2 Hawkes processes

Specific types of events that are observed in time do not always arrive in evenly spaced intervals, but can show signs of clustering, e.g. the arrival of trades in an order book, or the contagious default of financial institutions. Therefore, assuming that these events happen independently is not a valid assumption. A

Hawkes process (HP), also known as a self-exciting process, has an intensity function whose current value, unlike in the Poisson process, is influenced by past events. In particular, if an arrival causes the conditional intensity to increase, the process is said to be self-exciting, causing a temporal clustering of arrivals. Hawkes processes can be used for modelling credit default events in a portfolio of securities, as has been done in e.g. Errais et al. [15] or for modelling asset prices using a mutually exciting jump component to model the contagion of financial shocks over different markets (Aït-Sahalia et al. [1]). An overview of other applications of Hawkes processes in finance, in particular in modelling the market microstructure, can be found in e.g. Bacry et al. [3].

Let  $(\Omega, \mathcal{F}, \mathbb{F}, \mathbb{P})$  be a complete filtered probability space where the filtration  $\mathbb{F} = (\mathcal{F}_t)_{t\geq 0}$  satisfies the usual condition. Hawkes processes (Hawkes [21]) are a class of multi-variate counting processes  $(N_t^1, ..., N_t^M)_{t\geq 0}$  characterized by a stochastic intensity vector  $(\lambda_t^1, ..., \lambda_t^M)_{t\geq 0}$  which describes the  $\mathcal{F}_t$ -conditional mean jump rate per unit of time, where  $\mathcal{F}_t$  is the filtration generated by  $(N^i)_{1\leq i\leq M}$  up to time t. Consider the set of nodes  $I_M := \{1, ..., M\}$ . Define the kernel  $g(t) = (g^{i,j}(t), (i,j) \in I_M \times I_M)$  with  $g^{i,j}(t) : \mathbb{R}_+ \to \mathbb{R}$  and the constant intensity  $\mu = (\mu^i, i \in I_M)$  with  $\mu^i \in \mathbb{R}_+$ .

**Definition 2.1** (Hawkes process). A linear Hawkes process with parameters  $(g, \mu)$  is a family of  $\mathcal{F}_t$ -adapted counting processes  $(N_t^i)_{i \in I_M, t \geq 0}$  such that:

- 1. almost surely for all  $i \neq j$ ,  $(N_t^i)_{t\geq 0}$  and  $(N_t^j)_{t\geq 0}$  never jump simultaneously,
- 2. for every  $i \in I_M$ , the compensator  $\Lambda_t^i$  of  $N_t^i$  has the form  $\Lambda_t^i = \int_0^t \lambda_s^i ds$ , where the intensity process  $(\lambda_t^i)_{t>0}$  is given by

$$\lambda_t^i = \mu^i + \sum_{j=1}^M \int_{[0,t[} g^{i,j}(t-s)dN_s^j.$$
 (2.1)

In other words,  $g^{i,j}$  denotes the influence of an event of type j on the arrival of i: each previous event  $dN_s^j$  raises the jump intensity  $(\lambda_t^i)_{i\in I_M}$  of its neighbors through the function  $g^{i,j}$ . The compensated jump process  $N_t - \int_0^t \lambda_s ds$  is a  $\mathcal{F}_t$ -local martingale. For g a positive and a decreasing function of time t, the influence of a jump decreases and tends to 0 as time evolves.

Following Proposition 3 in Delattre et al. [14], one can rewrite the Hawkes process in the sense of Definition 2.1 as a Poisson-driven SDE with the i.i.d. family of  $\mathcal{F}_t$ -Poisson measures  $(\pi^i(ds, dz), i \in I_M)$  with intensity measure (ds, dz):

$$N_t^i = \int_0^t \int_0^\infty \mathbb{1}_{\{z \le \mu_t + \sum_{j=1}^M \int_{[0,s[} g^{i,j}(t-s)dN_s^j]} \pi^i(ds, dz).$$
 (2.2)

Next we state a well-posedness result, based on Theorem 6 in Delattre et al. [14]:

**Lemma 2.2** (Existence and uniqueness). Let  $g^{i,j}$  be locally integrable for all  $(i,j) \in I_M \times I_M$ ; there exists a pathwise unique Hawkes process  $(N_t^i)_{i \in I_M, t \geq 0}$ , such that  $\sum_{i=1}^M \mathbb{E}[N_t^i] < \infty$  for all  $t \geq 0$ .

By introducing the pair  $\{t_k, n_k\}_{k=1}^{K_t}$ , where  $t_k$  denotes the time of event  $k, n_k \in I_M$  is the event type and  $K_t = \sum_{i=1}^{M} N_t^i$  is total number of event arrivals up to time t, we can rewrite the intensity as

$$\lambda_t^i = \mu^i + \sum_{k=1}^{K_t} g^{i,n_k}(t - t_k), \quad i \in I_M.$$

A common choice for  $g^{i,j}(t)$  is an exponential decay function defined as

$$q^{i,j}(t) = \alpha^{i,j} e^{-\beta^i t},$$

so that  $\lambda_t^i$  jumps by  $\alpha^{i,j}$  when a shock in j occurs, and then decays back towards the mean level  $\mu^i$  at speed  $\beta^i$ . Note that this function satisfies the local integrability property, i.e.  $g^{i,j} \in L^1_{loc}(\mathbb{R}_+)$ . If  $g^{i,j}$  is exponential then the couple  $(N_t, \lambda_t)$  is a Markov process [3]. The simulation of a Hawkes process can be done using what is known as Ogata's modified thinning algorithm, see for more details Ogata [24] and Daley and Vere-Jones [13].

If the Hawkes process  $(N_t^i)_{i \in I_M, t \geq 0}$  satisfies certain conditions, we have the following stationarity result (see Brémaud and Massoulié [5] and Bacry and Muzy [2] for details), which will come in useful in the further sections.

**Proposition 2.3.** Suppose that the matrix  $\Phi$  with entries  $\int_0^\infty |g^{i,j}(t)|dt$  has a spectral radius strictly less than one. Then there exists a unique multi-variate Hawkes process  $(N_t^i)_{t\geq 0}$  for  $i\in I_M$  with stationary increments and the associated intensity as in (2.1) is a stationary process. Moreover we have  $\mathbb{E}[|\lambda_t|^2] < \infty$ .

Furthermore, we remark here that a multi-dimensional Hawkes process with stationary increments is uniquely defined by its first- and second-order statistics (Bacry and Muzy [2]).

# 3 The mean-field model

In this section we define the mean-field model for the log-monetary reserves of each of the nodes in the model. The interaction between the nodes is defined through the drift term and additionally we consider the reserve process to be subjected to a self- and cross-exciting Hawkes distributed shock.

#### 3.1 Definition

Define  $\mathcal{F}_t = \sigma((W_s^i, N_s^i), 0 \le s \le t, i \in \mathbb{N})$ . Assume that, for  $i \in I_M$  the log-monetary reserves of the *i*-th bank satisfies the following stochastic differential equation (SDE)

$$dX_t^i = \frac{a^i}{M} \sum_{k=1}^M (X_t^k - X_t^i) dt + \sigma^i dW_t^i + c^i dN_t^i,$$

with  $X_0^i \in \mathbb{R}_+$  the initial reserves for each bank and where  $a^i \geq 0$ ,  $\sigma^i \geq 0$  and  $c^i := \hat{c}^i/M < 0$  are constants for each  $i \in I_M$ . The process  $W(t) = \{W_t^i\}_{i=1}^M$  is a M-dimensional Brownian motion, and  $N_t = \{N_t^i\}_{i=1}^M$  is the vector of Hawkes processes with self-exciting intensity  $\lambda_t^i$  as defined in 2.2. With the drift term defined

in this way, if bank k has more (less) log-monetary reserves than bank i, i.e.  $X_t^k > X_t^i$  ( $X_t^k < X_t^i$ ), bank k is assumed to lend (borrow) a proportion of the surplus to (deficit from) bank i, with proportionality factor  $a^i/M$ . A jump in the Hawkes process i affects the corresponding  $X_t^i$  through the proportionality factor  $c^i$  and increases the intensity  $\lambda_t^j$  for  $j \in I_M$  if  $g^{i,j}(t) \neq 0$ . In this way the jump activity varies over time resulting in a clustering of the arrival of the jumps and the shocks propagate through the network in a contagious manner through the contagion function  $g^{i,j}(t)$ . We thus interpret the jump term  $c^i dN_t^i$  as a self- and cross-exciting negative effect that occurs due to financial acceleration and fire sales, resulting in a decrease in a banks monetary reserve. In Bo and Capponi [4] the authors considered a similar mean-field model for the monetary reserves but assumed the jumps to occur at independent Poisson distributed random times. However, not accounting for the clustering effect of the jumps might cause a significant underestimation of the systemic risk present in the network. We define a default level  $D \leq 0$  and say that bank i is in a default state at time T if its log-monetary reserve reached the level D at time T. We remark that in our model even if bank i has defaulted, i.e. its monetary reserve reaches a negative level, it continues to participate in the interbank activities borrowing from the counterparties until it e.g. reaches a positive reserve level again. In other words, the level of monetary reserves takes in values in  $\mathbb{R}$ . We will work in the following setting:

Assumption 3.4 (Parameters). We collect the parameters associated with the dynamics of the *i*-th monetary reserve process  $i \in I_M$  as

$$p^i := (a^i, \sigma^i, c^i) \in (\mathbb{R}_+ \times \mathbb{R}_+ \times \mathbb{R}_-).$$

We denote by  $\delta_x$  the Dirac-delta measure centered at x and we set

$$q^{M} = \frac{1}{M} \sum_{i=1}^{M} \delta_{p_{i}}, \qquad \varphi_{0}^{M} = \frac{1}{M} \sum_{i=1}^{M} \delta_{X_{0}^{i}}.$$

We assume  $\lim_{M\to\infty}q^M=\delta_{p^*}$ , i.e.  $p^i\to p^*:=(a,\sigma,c)$  as  $i\to\infty$  and  $\lim_{M\to\infty}\varphi_0^M=\delta_x$ , i.e.  $X_0^i\to x$  as  $i\to\infty$ . We take the exponential decay function for the contagion

$$g^{i,j}(t-s) = \frac{1}{M}g(t-s) := \frac{1}{M}\alpha e^{-\beta(t-s)},$$

which is a locally square-integrable function with  $\alpha, \beta \in \mathbb{R}_+$ . Finally, the parameters are assumed to all be bounded by a constant  $C_p$ .

We remark here that the results developed in this paper hold also for more general distributions, i.e.  $\lim_{M\to\infty}q^M=q$  and  $\lim_{M\to\infty}\varphi_0^M=\varphi_0$ , but for simplicity of the results we assume the parameter vector converges to a constant vector.

Defining the reserve average as

$$\bar{X}_t = \frac{1}{M} \sum_{i=1}^M X_t^i,$$

we can rewrite the SDE as a mean-field interaction SDE

$$dX_t^i = a^i(\bar{X}_t - X_t^i)dt + \sigma^i dW_t^i + c^i dN_t^i.$$
(3.3)

From (3.3) we see that the processes  $(X_t^i)$  are mean-reverting to their ensemble average  $(\bar{X}_t)$  at rate  $a^i$ .

**Lemma 3.5.** There exists a unique solution  $(X_t^1,...,X_t^M)$  to the system of SDEs given by (3.3) for  $i \in I_M$ .

Proof. The proof is similar to Theorem 9.1 in Ikeda and Watanabe [22]. Define  $Y_t^i$  to be the solution of the SDE (3.3) without jumps. By Example 2 in Cox et al. [11], we know that the SDE has a unique strong solution  $(Y_t^1,...,Y_t^M)$ . By definition of a Hawkes process we have that  $N^1,...,N^M$  never jump simultaneously: this implies the existence of an increasing sequence of jump times  $(\tau_n)_{n\in\mathbb{N}}$  such that  $\lim_{n\to\infty}\tau_n=+\infty$ . Then we can define

$$X_t^{(i,1)} := \begin{cases} Y_t^i, & 0 \le t < \tau_1, \\ Y_{\tau_1-}^i + \mathbb{1}_{k=i} c^i, & t = \tau_1, \text{ if there is a jump in } N^k. \end{cases}$$
(3.4)

From Lemma 2.2, we know that there exists a unique Hawkes process  $(N_t^i)_{t\geq 0}$  for  $i\in I_M$ , thus we can say that  $X_t^{(i,1)}$  is the unique solution to (3.3) for  $t\in [0,\tau_1]$ . Then we define  $\bar{X}_t^{(i,2)}$  on  $t\in [0,\tau_2-\tau_1]$  similar to (3.4) using as initial state  $\bar{X}_0^i:=X_{\tau_1}^{(i,2)}$  and driving factors  $\bar{W}_t^i:=W_{t+\tau_1}^i-W_{\tau_1}^i$  and  $\bar{N}_t^i:=N_{t+\tau_1}^i-N_{\tau_1}^i$ . Then we set

$$X_t^i := \begin{cases} X_t^{i,1}, & 0 \le t < \tau_1, \\ \bar{X}_{t-\tau_1}^{(i,2)} & \tau_1 \le t \le \tau_2. \end{cases}$$

So that  $X_t^i$ ,  $t \in [0, \tau_2]$  is the unique solution to (3.3). Iterating the above process, we have that  $X_t^i$  is determined uniquely on the time interval  $[0, \tau_n]$  for each  $n \in \mathbb{N}$ .

#### 3.2 Simulation

Consider, for the sake of illustration, the following SDE

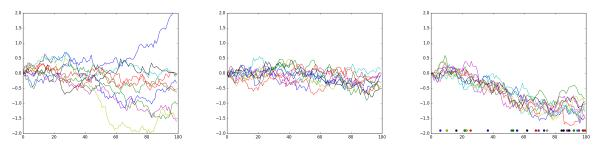
$$dX_t^i = a(\bar{X}_t - X_t^i)dt + \sigma d\tilde{W}_t^i + cdN_t^i,$$

with  $\tilde{W}_t^i := \rho W_t^0 + \sqrt{1 - \rho^2} W_t^i$ , where  $W_t^i$ , i = 0, ..., M are independent Brownian motions and  $W_t^0$  represents common noise (similar to the setting in Carmona et al. [8]). We keep the parameters of the constant intensity and the excitation function  $g^{i,j} = \alpha^{i,j} e^{-\beta^i t}$  fixed at  $\mu^i = 10/M$ ,  $\beta^i = 2/M$  and  $\alpha^{i,j} = 2/M$  and the initial reserve value is set at  $X_0 = 0$ .

Table 3.1: Parameters corresponding to the various scenarios of the realizations of  $(X_t^i, i = 1, ..., 10)$ .

Scenario	a	$\sigma$	c	ρ
No lending, independent BMs	0	1	0	0.2
Lending, independent BMs	10	1	0	0
No lending, correlated BMs	0	1	0	0.2
Lending and correlated BMs	10	1	0	0.2
Lending, correlated BMs and Poisson jumps	10	1	0.2	0.2
Lending, correlated BMs and Hawkes jumps	10	1	0.2	0.2

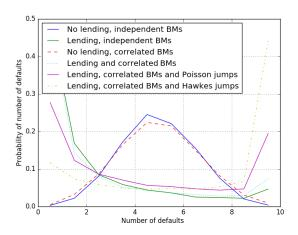
Figure 3.1: One realization of  $(X_t^i, i = 1, ..., 10)$ , t = 1, ..., 100 with no lending and independent Brownian motions (left), lending and correlated Brownian motions (center) and lending, correlated Brownian motions and the Hawkes distributed jump (with the jump times shown as dots) (right).



We consider several scenarios of the monetary reserve process denoted in Table 3.1. In Figure 3.1 we see that the trajectories generated by the correlated Brownian motions with lending are more grouped than the ones generated by independent Brownian motions without lending. The Hawkes shock, as expected, causes much more trajectories to reach the default level, due to it being an additional source of default propagation.

Consider the default level D=-0.7. In Figure 3.2 we show the distributions of the number of defaults defined as  $P\left(\sum_{i=1}^{M}\left(\min_{0\leq t\leq T}X_t^i\leq D\right)=n\right)$ , for the independent Brownian motion case, the dependent case and the cases including a Poisson process and a Hawkes process. We observe that the mean-field interbank lending causes most of the probability mass to be set around zero defaults, as opposed to the no lending case when the density function is centered at 5 defaults. However, the lending component also adds a non-negligible probability of all nodes defaulting at once. The correlation between the Brownian motions affects the loss distribution only slightly. As expected, adding the self-exciting and clustering Hawkes process increases the tail-risk even more so that the probability of all nodes reaching a default state rises significantly.

Figure 3.2: The distribution of the number of defautls in several different scenarios, as explained in Table 3.1. The parameters in the Monte Carlo simulated based on a discretized Euler-Maruyama scheme are M = 10, T = 1, 10000 simulations and 100 time steps.



# 3.3 Dependency

As we have already seen in Figure 3.2, the Hawkes process increases the probability of multiple defaults occurring at the same time more than an independent Poisson process does. It is therefore of interest to study the dependence structure between the nodes in more detail. As is standard in multi-variate statistics, see Poon et al. [25], a tool for assessing the (not necessarily linear) dependency between variables is the measure p(q) given by

$$p(q) = P(X^i > F_{X^i}^{-1}(q)|X^j > F_{X^j}^{-1}(q)), \quad i, j \in I_M,$$

the probability of one of the variables  $X^i$  being above the qth quantile of its marginal distribution  $F_{X^i}$  conditional on the other variable  $X^j$  being above its qth quantile. To remove the influence of marginal aspects it is typical to transform the data to a common marginal distribution, with e.g. a transformation to unit Fréchet marginals (for details we refer to the methodology in Poon et al. [25]). In the presence of a dependence between two nodes in our model, the probability of default of one firm conditional of the default of the other will be significant. When computing the systemic risk present in interconnected financial networks, quantifying this dependence is clearly of key importance. Note that in our model we have two key dependencies present:

- Dependence through the drift term: a high  $X_t^1$  results in a change in  $X_s^1$  and  $X_s^2$  for s > t due to the interbank loans.
- Dependence through the Hawkes process: if  $\Delta X_t^1 << 0$  represents the occurrence of a jump at time t, then the likelihood of  $\Delta X_s^1 << 0$  and  $\Delta X_s^2 << 0$  for s>t increases. We remark that the likelihood of seeing the shock decreases with a larger s due to the mean-reverting excitation function  $g^{i,j}$   $i, j \in \{1, 2\}$ .

Figure 3.3 shows the scatter plots for both an independent Poisson jump and a Hawkes jump. Already here we see that the Hawkes jump seems to reflect a more strong dependency in the tails. In Figure 3.4 we plot the measure p(q) (for the left tail) compared to the 1-q function representing independence, for several different parameter sets. We see that the Hawkes process shows significantly more dependence between the two nodes for all quantiles compared to the Poisson process. In particular, we note that having only a jump term in the monetary reserve process results in a significant tail probability, where the tail probability of the Hawkes process is considerably higher than that of the Poisson process. This is to be expected since the self-exciting nature of the jumps causes the extreme events in one node to influence extreme events in the other node. Furthermore, incorporating the independent Brownian motion seems to reduce the tail risk almost to zero, while adding the interbank loans in turn causes a slight increase in the tail risk, due to the additional source of default propagation.

Figure 3.3: Scatter plots of  $X_t^1$  and  $X_t^2$  (M=2) showcasing the dependence structure between the nodes in the presence of a Poisson jump (left) and a Hawkes jump (right).

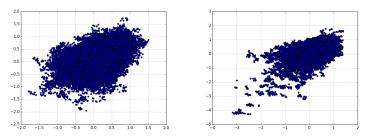
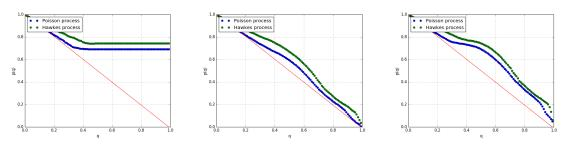


Figure 3.4: The measure p(q) quantifying the dependence of  $X_t^1$  and  $X_t^2$  (M=2) with Poisson and Hawkes jumps for the case of no Brownian motion, no interbank lending but only jumps (left,  $\sigma=0$ , a=0 and c=-1), Brownian motion, no lending and jumps (center,  $\sigma=0.1$ , a=0 and c=-1) and Brownian motion, lending and jumps (right,  $\sigma=0.1$ , a=0.5 and c=-1). The other parameters in the Monte Carlo simulation based on a Euler-Maruyama scheme are T=1, 500 simulations, 100 time steps,  $X_0^i=0$ , with  $\mu^i=0.1$ ,  $\beta^i=1.2$ ,  $\alpha^{i,j}=1.2$ .



# 4 Mean-field limit

We derive theoretical mean-field limits for the monetary reserve process with a Hawkes jump term to show the effects of considering this additional type of contagion on the total losses in the network in the case of the number of nodes tending to infinity. Our derivations are based on Carmona et al. [8] and Bo and Capponi [4]. In other words, we want to understand the behavior of the distribution of the process  $X_t = (X_t^i)$ ,  $i \in I_M$ as in (3.3) when  $M \to \infty$ . Let the vector  $(p^i, X_t^i)$  take on values in the space  $\mathcal{O} := (\mathbb{R}_+ \times \mathbb{R}_+ \times \mathbb{R}_-) \times \mathbb{R}$ . Define the sequence of empirical measures as

$$\nu_t^M := \frac{1}{M} \sum_{i=1}^M \delta_{(p^i, X_t^i)}, \qquad t \ge 0, \tag{4.5}$$

on the Borel space  $\mathcal{B}(\mathcal{O})$ . In other words we keep track of the empirical distribution of the type, intensity and monetary reserve for all nodes. Let  $S = \mathcal{P}(\mathcal{O})$ ; the collection of Borel probability measures on  $\mathcal{O}$ . Then  $(\nu_t^M)_{t\geq 0}$  is an element of the Skorokhod space  $D_S[0,\infty)$ , i.e. it can be viewed as an S-valued right-continuous, left-hand limited stochastic process. For any smooth function  $f(p,x) \in C^{\infty}(\mathcal{O})$  defined for  $(p,x) \in \mathcal{O}$  define the integral w.r.t. the measure  $\nu$  by

$$\nu(f) := \int_{\mathcal{O}} f(p, x) \nu(dp \times dx), \tag{4.6}$$

so that

$$\nu_t^M(f) = \frac{1}{M} \sum_{i=1}^M f(p^i, X_t^i), \qquad t \ge 0.$$
(4.7)

Then we have  $\bar{X}_t = \nu_t^M(I)$  where I(x) = x.

We want to understand the dynamics for  $\nu_t^M$  for large M. In deriving the limit of the process  $\nu_t^M$  for  $M \to \infty$  we use an argument similar to Bo and Capponi [4] and Giesecke et al. [17]. In particular, the focus here is on identifying the limiting dynamics, using the result of Delattre et al. [14] on the behavior of Hawkes processes in a large system. We identify the limit through the generator of the limiting martingale problem in Section 4.1, and subsequently in Section 4.2 we identify the limit process.

#### 4.1 Weak convergence

We want to use the martingale problem to show that  $\nu_t^M$  converges to a limiting process. For notational convenience we will write  $f(X_t^i) := f(p^i, X_t^i)$ . By the definition of a Hawkes process we have that for all  $i \neq j$ ,  $(N_t^i)_{t\geq 0}$  and  $(N_t^j)_{t\geq 0}$  never jump simultaneously and a jump in one of the processes  $dN_t^i$  results in only  $X_t^i$  having a jump of size  $c^i$ . Therefore, applying Itô's formula gives

$$df(X_t^i) = a^i \partial_x f(X_t^i) [\nu_t^M(I) - X_t^i] dt + \frac{1}{2} (\sigma^i)^2 \partial_{xx} f(X_t^i) dt + \sigma^i \partial_x f(X_t^i) dW_t^i + (f(X_{t-}^i + c^i) - f(X_{t-}^i)) dN_t^i,$$

Then we have, using the definition of  $\nu_t^M$  in (4.7),

$$\nu_t^M(f) = \nu_0^M(f) + \int_0^t \nu_s^M(\mathcal{L}^1 f) \nu_s^M(I) ds - \int_0^t \nu_s^M(\mathcal{L}^2 f) ds + \frac{1}{M} \sum_{i=1}^M \int_0^t \sigma^i \partial_x f(X_s^i) dW_s^i$$
 (4.8)

$$+ \int_0^t \nu_s^M(\mathcal{L}^3 f) ds + \frac{1}{M} \sum_{i=1}^M \int_0^t \left( f(X_{t-}^i + c^i) - f(X_{t-}^i) \right) dN_s^i,$$

where we have defined the operators  $\mathcal{L}^*$  acting on  $f(p^i, X_t^i)$  as

$$\mathcal{L}^1 f(p,x) := a \partial_x f(p,x), \qquad \mathcal{L}^2 f(p,x) := a x \partial_x f(p,x), \qquad \mathcal{L}^3 f(p,x) = \frac{1}{2} \sigma^2 \partial_{xx} f(p,x),$$

so that

$$\nu_t^M(\mathcal{L}^1 f) = \frac{1}{M} \sum_{i=1}^M a^i \partial_x f(p^i, X_t^i), \quad \nu_t^M(\mathcal{L}^2 f) = \frac{1}{M} \sum_{i=1}^M a^i X_t^i \partial_x f(p^i, X_t^i), \quad \nu_t^M(\mathcal{L}^3 f) = \frac{1}{M} \sum_{i=1}^M \frac{1}{2} (\sigma^i)^2 \partial_{xx} f(p^i, X_t^i).$$

Define for any smooth function  $\varphi \in C^{\infty}(\mathbb{R}^N)$  with  $N \in \mathbb{N}$  and Borel measure  $\nu \in S$ 

$$\Phi(\nu) = \varphi(\nu(\mathbf{f})),\tag{4.9}$$

with  $\mathbf{f} = (f_1, ..., f_N)$  for  $f_n \in C^{\infty}(\mathcal{O})$ , n = 1, ..., N and  $\nu(\mathbf{f}) := (\nu(f_1), ..., \nu(f_N)) \in \mathbb{R}^N$ . Let  $\mathcal{S}$  be the collection of bounded measurable functions  $\Phi$  on S. Then  $\mathcal{S}$  separates S and it thus suffices to show convergence of the martingale problem for those functions. Then, by applying Itô's formula to  $\varphi(\nu_t^M(\mathbf{f}))$  and using the fact that  $d\tilde{N}_t^i := dN_t^i - \lambda_t^i dt$  and  $dW_t^i$  are martingales and  $X_{t-}$  and  $X_{t-}$  are predictable, we find for  $0 \le t < u$ 

$$\Phi(\nu_u^M) = \Phi(\nu_t^M) + \int_t^u \left( \mathcal{C}_s^M + \mathcal{D}_s^M + \mathcal{J}_s^M \right) ds + \mathcal{M}_u - \mathcal{M}_t,$$

where  $(\mathcal{M}_t)_{t\geq 0}$  is an initial mean-zero martingale and

$$\mathcal{C}_{t}^{M} := \sum_{n=1}^{N} \frac{\partial \varphi(\nu_{t}^{M}(\mathbf{f}))}{\partial f_{n}} \left( \nu_{t}^{M}(\mathcal{L}^{1} f_{n}) \nu_{t}^{M}(I) - \nu_{t}^{M}(\mathcal{L}^{2} f_{n}) + \nu_{t}^{M}(\mathcal{L}^{3} f_{n}) \right),$$

$$\mathcal{D}_{t}^{M} := \frac{1}{2M^{2}} \sum_{n,l=1}^{N} \frac{\partial^{2} \varphi(\nu_{t}^{M}(\mathbf{f}))}{\partial f_{n} \partial f_{l}} \sum_{i=1}^{M} \left( (\sigma^{i})^{2} \frac{\partial f_{n}(X_{t}^{i})}{\partial x} \frac{\partial f_{l}(X_{t}^{i})}{\partial x} \right)$$

$$\mathcal{J}_{t}^{M} := \sum_{i=1}^{M} \left[ \varphi(\nu_{t}^{M}(\mathbf{f}) + J_{t}^{M,i}(\mathbf{f})) - \varphi(\nu_{t}^{M}(\mathbf{f})) \right] \lambda_{t}^{i},$$

where  $J_t^{M,i}(\mathbf{f}) = (J_t^{M,i}(f_1), ..., J_t^{M,i}(f_N))$  and

$$J_t^{M,i}(f) := \frac{1}{M} (f(X_{s-}^i + c^i) - f(X_s^i)).$$

We will need the following result given in Theorem 8 in Delattre et al. [14]:

**Theorem 4.6** (Propagation of chaos result for the Hawkes process). Consider the Hawkes process in the sense of (2.2). For each  $M \geq 1$  consider the complete graph with nodes  $I_M$ . Let  $g: [0, \infty) \to \mathbb{R}$  be a locally square-integrable function and set  $g^{i,j} = M^{-1}g$  for all  $i, j \in I_M$ . Define the limit equation

$$\bar{N}_t = \int_0^t \int_0^\infty \mathbb{1}_{\{z \le (\mu_t + \int_0^s g(t-s)d\mathbb{E}[\bar{N}_s])\}} \pi(ds, dz), \tag{4.10}$$

where  $\pi(ds,dz)$  is a Poisson measure on  $[0,\infty)\times[0,\infty)$  with intensity measure dsdz. Then we have  $d\mathbb{E}[\bar{N}_t]=\bar{\lambda}_t dt$  and

$$\bar{\lambda}_t := \mu + \int_0^t g(t-s)d\mathbb{E}[\bar{N}_s]. \tag{4.11}$$

In other words  $\bar{N}=(\bar{N}_t)_{t\geq 0}$  is an inhomogeneous Poisson process with intensity  $\bar{\lambda}_t$ . Let  $\bar{N}_t^i$  be an i.i.d. family of solutions to (4.10) for  $i\in I_M$ . Define  $\Delta_M^i(t)=\int_0^t |d(\bar{N}_u^i-N_u^i)|$  and  $\delta_M(t)=\mathbb{E}[\Delta_M^i(t)]$ . Note that this  $\delta_M(t)$  does not depend on i due to exchangeability of both  $\bar{N}_t^i$  and  $N_t^i$ . Then,

$$\delta_M(t) = \int_0^t \mathbb{E}\left[\left|\bar{\lambda}_t - \lambda_t^i\right|\right] ds,$$

and for  $t \in [0,T]$  we have

$$\lim_{M \to \infty} \delta_M(t) = 0.$$

In other words, when all nodes interact in the same way in the limit of the number of nodes going to infinity, the Hawkes process reduces to an inhomogeoneous Poisson process and we have for any  $i \in I_M$  the following limit

$$\lim_{M \to \infty} \mathbb{E}\left[\int_{t}^{u} |\lambda_{s}^{i} - \bar{\lambda}_{s}| ds\right] = 0. \tag{4.12}$$

The task is now to find the generator of the limiting martingale problem which we will use to determine the process governing the dynamics of the monetary reserves in the limit, see e.g. Theorem 8.2 Chapter 4 of Ethier and Kurtz [16]. For this we will use (4.12) and define a Taylor-based simplification of  $\mathcal{J}_t^M$  as

$$\tilde{\mathcal{J}}_t^M := \sum_{n=1}^N \frac{\partial \varphi(\nu_t^M(\mathbf{f}))}{\partial x_n} \left[ \frac{1}{M} \sum_{i=1}^M \bar{\lambda}_t \frac{\partial f_n(X_t^i)}{\partial x} c^i \right].$$

Using the triangle inequality we have

$$\mathbb{E}\left[\int_{t}^{u} |\mathcal{J}_{s}^{M} - \tilde{\mathcal{J}}_{s}^{M}|ds\right] \\
\leq \mathbb{E}\left[\int_{t}^{u} \left|\sum_{i=1}^{M} \left[\varphi(\nu_{s}^{M}(\mathbf{f}) + J_{s}^{M,i}(\mathbf{f})) - \varphi(\nu_{t}^{M}(\mathbf{f}))\right] \lambda_{s}^{i} - \sum_{i=1}^{M} \left[\sum_{n=1}^{N} \frac{\partial \varphi(\nu_{s}^{M}(\mathbf{f}))}{\partial x_{n}} J_{s}^{M,i}(\mathbf{f})\right] \lambda_{s}^{i}\right| ds\right] \\
+ \mathbb{E}\left[\int_{t}^{u} \left|\sum_{i=1}^{M} \left[\sum_{n=1}^{N} \frac{\partial \varphi(\nu_{s}^{M}(\mathbf{f}))}{\partial x_{n}} J_{s}^{M,i}(\mathbf{f})\right] \lambda_{s}^{i} - \sum_{i=1}^{M} \left[\sum_{n=1}^{N} \frac{\partial \varphi(\nu_{s}^{M}(\mathbf{f}))}{\partial x_{n}} \tilde{J}_{s}^{M,i}(\mathbf{f})\right] \lambda_{s}^{i}\right| ds\right] \\
+ \mathbb{E}\left[\int_{t}^{u} \left|\sum_{i=1}^{M} \left[\sum_{n=1}^{N} \frac{\partial \varphi(\nu_{s}^{M}(\mathbf{f}))}{\partial x_{n}} \tilde{J}_{s}^{M,i}(\mathbf{f})\right] \lambda_{s}^{i} - \sum_{i=1}^{M} \left[\sum_{n=1}^{N} \frac{\partial \varphi(\nu_{s}^{M}(\mathbf{f}))}{\partial x_{n}} \tilde{J}_{s}^{M,i}(\mathbf{f})\right] \bar{\lambda}_{s}\right| ds\right].$$

Applying a Taylor expansion to  $f \in C^{\infty}(\mathcal{O})$  and using the boundedness of its derivatives and the definition  $c^i = \hat{c}^i/M$ , we find

$$J_t^{M,i}(f) \simeq \tilde{J}_t^{M,i}(f), \tag{4.13}$$

where  $a^M \simeq b^M$  means  $\lim_{M \to \infty} |a^M - b^M| = 0$  and

$$\tilde{J}_t^{M,i}(f) := \frac{1}{M} \frac{\partial f(X_t^i)}{\partial x} c^i.$$

Similarly, using the Taylor expansion of  $\varphi \in C^{\infty}(\mathbb{R}^N)$  we have

$$\varphi(\nu_t^M(\mathbf{f}) + J_t^{M,i}(\mathbf{f})) - \varphi(\nu_t^M(\mathbf{f})) \simeq \sum_{n=1}^N \frac{\partial \varphi(\nu_t^M(\mathbf{f}))}{\partial x_n} J_t^{M,i}(\mathbf{f}). \tag{4.14}$$

Using the finiteness of  $\lambda_t^i$  from Proposition 2.3, equations (4.14) and (4.13), the boundedness of the derivatives of  $f \in C^{\infty}(\mathcal{O})$  by their supremum, i.e.  $||f|| = \sup_{(p,x) \in \mathcal{O}} |f(p,x)|$  and the bounds on the intensity given in (4.12) we have that

$$\lim_{M \to \infty} \mathbb{E}\left[\int_t^u |\mathcal{J}_s^M - \tilde{\mathcal{J}}_s^M| ds\right] = 0.$$

Similarly we have

$$\lim_{M \to \infty} \mathbb{E}\left[ \int_t^u |\mathcal{D}_s^M| ds \right] = 0.$$

Define the operator  $\mathcal{A}$  acting on the function  $\Phi(\nu)$  defined in (4.9), as

$$\mathcal{A}\Phi(\nu) := \sum_{n=1}^{N} \frac{\partial \varphi(\nu_t^M(\mathbf{f}))}{\partial f_n} \left( \nu_t^M(\mathcal{L}^1 f_n) \nu_t^M(I) - \nu_t^M(\mathcal{L}^2 f_n) + \nu_t^M(\mathcal{L}^3 f_n) + \nu_t^M(\mathcal{L}^4 f_n) \right), \tag{4.15}$$

where  $\mathcal{L}^4 := c\bar{\lambda}_t \partial_x$ . Then we have the following result:

**Lemma 4.7** (Limiting martingale problem). For any  $\Phi \in \mathcal{S}$  and  $0 \le t_1 \le ... \le t_{m+1} \le \infty$ , with  $m \in \mathbb{N}$  and  $\Psi_j \in L^{\infty}(S)$  we have that  $\mathcal{A}$  is the generator of the limiting martingale problem, i.e.

$$\lim_{M \to \infty} \mathbb{E} \left[ \left( \Phi(\nu_{t_{m+1}}^{M}) - \Phi(\nu_{t_{m}}^{M}) - \int_{t_{m}}^{t_{m+1}} \mathcal{A}\Phi(\nu_{u}^{M}) du \right) \prod_{j=1}^{m} \Psi_{j}(\nu_{t_{j}}^{M}) \right] = 0. \tag{4.16}$$

### 4.2 Limiting process

Given the limiting martingale problem (4.16) and assuming the existence and uniqueness of a limit point, we want to find the limiting process  $\nu_t$  that satisfies equation (4.16). Let  $\mathbf{p} = (p^*, x)$ . Define the following measure-valued process by

$$\nu_t(A) := \mathbb{P}(X_t(\mathbf{p}) \in A), \tag{4.17}$$

where  $A \in \mathcal{B}(\mathbb{R})$  and the underlying limiting state process  $X(\mathbf{p}) = (X_t(\mathbf{p}))_{t \geq 0}$  is a diffusion with time-varying coefficients given by

$$X_t(\mathbf{p}) = x + \int_0^t \left( a \left( Q_1(s) - X_s(\mathbf{p}) \right) + c\bar{\lambda}_s \right) ds + \sigma \int_0^t dW_s, \qquad t \ge 0, \tag{4.18}$$

with  $\bar{\lambda}_t$  is defined in (4.11) and

$$Q_1(t) = x + c \int_0^t \bar{\lambda}_s ds.$$
 (4.19)

Notice that  $Q_1(t)$  satisfies the integral equation

$$Q_1(t) = e^{-at} \left( x + \int_0^t e^{as} \left( aQ_1(s) + c\bar{\lambda}_s \right) ds \right).$$

Using the definition of  $\nu$  in (4.17) we have that

$$\nu_t(I) = \int_{\mathcal{O}} x \nu_t(dx) = \mathbb{E}\left[X_t(\mathbf{p})\right],$$

where the underlying state process  $X_t(\mathbf{p})$  is given by (4.18). Notice that

$$\mathbb{E}\left[X_t(\mathbf{p})\right] = e^{-at} \left(x + \int_0^t e^{as} (aQ_1(s) + c\bar{\lambda}_s)\right) ds,$$

from which it follows that

$$Q_1(t) = \nu_t(I), \tag{4.20}$$

where I(x) = x. We now prove that  $\delta_{\nu}$  indeed satisfies the martingale problem in Lemma 4.7:

**Theorem 4.8** (Limiting process). The empirical measure-valued process  $\nu^M$  admits the weak convergence  $\nu^M \to \nu$ , as  $M \to \infty$ , where  $\nu$  is defined as in (4.17). Furthermore,  $\nu^M(I) \to Q_1$ .

Proof. Using the standard analysis of weak convergence as in Chapter 3 of Ethier and Kurtz [16], the weak convergence  $\nu^M \to \nu$  as  $M \to \infty$  follows from Lemma 4.7 and Lemmas A.2, A.3 and uniqueness of the limit point. In other words, if we define  $\mathbb{Q}^M := \mathbb{P}(\nu^M \in \mathcal{B}(D_S[0,\infty)))$ , we have that  $\mathbb{Q}^M$  converges to the solution  $\mathbb{Q}$  of the martingale problem generated by  $\mathcal{A}$  in (4.15). Next we show that the we have  $\mathbb{Q} = \delta_{\nu}$ , i.e. the limit measure-valued process  $\nu$  can indeed be represented as in (4.17). We have for  $f \in C^{\infty}(\mathcal{O})$  using the definition in (4.6) that

$$\nu_t(f) = \mathbb{E}[f(X_t(\mathbf{p}))]. \tag{4.21}$$

On the other hand, from (4.18) and using Itô's lemma, we have

$$f(X_t(\mathbf{p})) = f(x) + \int_0^t \frac{\partial f}{\partial x}(X_s(\mathbf{p}))(aQ_1(s) - aX_s(\mathbf{p}) + c\bar{\lambda}_s)ds + \frac{\sigma^2}{2} \int_0^t \frac{\partial^2 f}{\partial x^2}(X_s(\mathbf{p}))ds + \sigma \int_0^t \frac{\partial f}{\partial x}(X_s(\mathbf{p}))dW_s.$$

Then recalling the definition of the operators  $\mathcal{L}^*$  and the equality  $Q_1(t) = \nu_t(I)$  from (4.20) we have

$$\frac{\partial}{\partial t} \mathbb{E}[f(X_t(\mathbf{p}))] = \frac{1}{2} \mathbb{E}\left[\sigma^2 \partial_{xx} f(X_t(\mathbf{p}))\right] + Q_1(t) \mathbb{E}[a \partial_x f(X_t(\mathbf{p}))] + \mathbb{E}[c \bar{\lambda}_t \partial_x f(X_t(\mathbf{p}))] - \mathbb{E}[a X_s(\mathbf{p}) \partial_x f(X_t(\mathbf{p}))]$$

$$= \mathbb{E}[\mathcal{L}^3 f(X_t(\mathbf{p}))] + \nu_t(I) \mathbb{E}[\mathcal{L}^1 f(X_t(\mathbf{p}))] + \mathbb{E}[\mathcal{L}^4 f(X_t(\mathbf{p}))] - \mathbb{E}[\mathcal{L}^2 f(X_t(\mathbf{p}))].$$

So that, using (4.21) we find

$$\frac{d\Phi(\nu_t)}{dt} = \sum_{n=1}^{N} \frac{\partial \varphi}{\partial x_n} (\nu_t(\mathbf{f})) \frac{d\nu_t(f_n)}{dt}$$

$$= \sum_{n=1}^{N} \frac{\partial \varphi}{\partial x_n} \left( \nu_t(\mathcal{L}^3 f) + \nu_t(\mathcal{L}^1 f) \nu_t(I) + \nu_t(\mathcal{L}^4 f) - \nu_t(\mathcal{L}^2 f) \right)$$

$$= \mathcal{A}\Phi(\nu_t).$$

So that for all functions  $\Phi(\cdot)$  of the form (4.9) we have

$$\Phi(\nu_t) = \Phi(\nu_s) + \int_s^t \mathcal{A}\Phi(\nu_u) du, \qquad 0 \le s < t < \infty,$$

and hence  $\delta_{\nu}$  satisfies the martingale problem generated by  $\mathcal{A}$ .

In other words, the propagation of chaos result from Theorem 4.8 tells us that the empirical mean  $\nu^M$  converges to a measure  $\nu$  whose underlying process  $X_t(\mathbf{p})$  reflects the Hawkes process through a time-dependent drift.

#### 4.3 Extensions of the model

In this section we shortly present results for several possible extensions of results presented in Section 4. In particular we derive the limiting empirical distribution when including a compound Hawkes process in the monetary reserve model considered in (3.3); a systematic risk factor, where the derivation is based on the result from Giesecke et al. [18]; and furthermore prove a central limit theorem based on Spiliopoulos et al. [28] which quantifies the fluctuation of the empirical distribution around its large system limit.

#### 4.3.1 Compound Hawkes process

If we include a compound Hawkes process in the initial log-monetary reserve SDE, i.e.

$$dX_t^i = \frac{a^i}{M} \sum_{t=1}^M (X_t^k - X_t^i) dt + \sigma^i dW_t^i + c^i dS_t^i,$$

where

$$S_t^i = \sum_{j=1}^{N_t^i} Z_j^i,$$

where Z is an i.i.d. random variable with distribution function F, independent of  $N_t^i$  and  $W_t^i$ , such that  $\lim_{M\to\infty}\frac{1}{M}\sum_{i=1}^M\delta_{Z_i^i}=y$ . Then the limiting process is given by

$$X_t(\mathbf{p}) = x + \int_0^t \left( a \left( Q_1(s) - X_s(\mathbf{p}) \right) + cy\bar{\lambda}_s \right) ds + \sigma \int_0^t dW_s, \qquad t \ge 0.$$

#### 4.3.2 Systematic risk factor exposure

Similar to the analysis of Giesecke et al. [18] we can show that considering a non-vanishing systematic risk factor common to all the nodes in the system, we obtain a non-deterministic limiting behavior. Let  $\mathcal{V}_t = \sigma(V_s, 0 \le s \le t)$  and  $\mathcal{F}_t = \sigma((V_s, N_s^i, W_s^i), 0 \le s \le t, i \in \mathbb{N})$ . Consider the following model for the log-monetary reserves

$$dX_t^i = a^i (\bar{X}_t - X_t^i) dt + \sigma^i dW_t^i + c^i dN_t^i + \beta^i dY_t,$$
  
$$dY_t = b_0(Y_t) dt + \sigma_0(Y_t) dV_t, \ Y_0 = y_0,$$

where  $V_t$  is a standard Brownian motion independent of  $W_t^i$  and  $N_t^i$ . In other words,  $W_t^i$  represents a source of risk which is idiosyncratic to a specific name, while  $Y_t$  is a systematic risk factor driven by a Brownian motion that is common to all the nodes in the network with the parameter  $\beta^i$  representing the sensitivity of node i to the Y. The systematic risk factor causes correlated changes in the monetary reserve process and thus acts as an additional source of clustering. As usual assume  $p^i := (a^i, \sigma^i, c^i, \beta^i) \to p^* := (a, \sigma, c, \beta)$ . Following the derivation in Giesecke et al. [18] and defining  $\Phi(y, \nu) = \varphi_1(y)\varphi_2(\nu(\mathbf{f}))$ , and applying Itô's lemma as in the derivations for the original model we obtain for  $0 \le t < u$ 

$$\Phi(Y_u, \nu_u^M) = \Phi(Y_t, \nu_t^M) + \int_t^u (\varphi_1(Y_s)\mathcal{C}_s^M + \varphi_1(Y_s)\mathcal{D}_s^M + \varphi_1(Y_s)\mathcal{J}_s^M + \mathcal{B}_s^{M,1})ds + \int_t^u \mathcal{B}^{M,2}dV_s + \mathcal{M}_u - \mathcal{M}_t,$$

where we have defined

$$\mathcal{B}_{t}^{M,1} := \varphi_{1}(Y_{t}) \sum_{n=1}^{N} \frac{\partial \varphi_{2}(\nu_{t}^{M}(\mathbf{f}))}{\partial f_{n}} \nu_{t}^{M}(\mathcal{L}_{Y_{t}}^{5} f_{n}) + \varphi_{2}(\nu(\mathbf{f})) \left( b_{0}(Y_{t}) \partial_{y} \varphi_{1}(Y_{t}) + \frac{1}{2} \sigma_{0}^{2}(Y_{t}) \partial_{yy} \varphi_{1}(Y_{t}) \right)$$

$$+ \partial_{y} \varphi_{1}(Y_{t}) \sum_{n=1}^{N} \frac{\partial \varphi_{2}(\nu(\mathbf{f}))}{\partial f_{n}} \sigma_{0}(y) \nu_{t}^{M}(\mathcal{L}_{Y_{t}}^{6} f_{n})$$

$$\mathcal{B}_{t}^{M,2} := \varphi_{1}(Y_{t}) \sum_{n=1}^{N} \frac{\partial \varphi_{2}(\nu_{t}^{M}(\mathbf{f}))}{\partial f_{n}} \nu_{t}^{M}(\mathcal{L}_{Y_{t}}^{6} f_{n}) + \sigma_{0}(Y_{t}) \partial_{y} \varphi_{1}(Y_{t}) \varphi_{2}(\nu(\mathbf{f})),$$

with  $\mathcal{L}_y^5 f(p,x) := \beta^i b_0(y) \partial_x f(p,x) + \frac{1}{2} (\beta^i)^2 \sigma_0^2(y) \partial_x f(p,x)$  and  $\mathcal{L}_y^6 f(p,x) := \beta^i \sigma_0(y) \partial_x f(p,x)$ . Taking the limit of  $M \to \infty$ , using the limits derived in Section 4.1 and the vanishing of the martingale in the limit (see also Lemma 7.2 in [18]) and defining

$$\nu_t(f) = \mathbb{E}[f(X_t(\mathbf{p})|\mathcal{V}_t],$$

with

$$X_t(\mathbf{p}) = x + \int_0^t \left( a \left( \nu_t(I) - X_s(\mathbf{p}) \right) + c\bar{\lambda}_s \right) ds + \sigma \int_0^t dW_s + \beta \int_0^t dY_s,$$

we obtain for the limiting process  $\nu_t$  the following SPDE

$$d\nu_{t}(f(X_{t})) = \left(\nu_{t}(\mathcal{L}^{1}f(X_{t}))\nu_{t}(I) - \nu_{t}(\mathcal{L}^{2}f(X_{t})) + \nu_{t}(\mathcal{L}^{3}f(X_{t})) + \nu_{t}(\mathcal{L}^{4}f(X_{t})) + \nu_{t}(\mathcal{L}^{5}_{Y_{t}}f(X_{t}))\right)dt + \nu_{t}(\mathcal{L}^{6}_{Y_{t}}f(X_{t}))dV_{t},$$

where we use Lemma B.1 and B.2 in Giesecke et al. [18] to show that  $\mathbb{E}\left[\int_0^t X_s dV_s | \mathcal{V}_t\right] = \int_0^t \mathbb{E}[X_s | \mathcal{V}_s] dV_s$ . The systematic risk factor thus does not vanish in the limit, and results in the stochastic partial differential equation for the limiting process of the empirical measure, instead of the deterministic behavior in the original model.

#### 4.3.3 A Central Limit Theorem result

Consider again the model defined in (3.3). In order to improve the first-order approximation of  $\nu_t^M$  given in (4.17), we can analyze the fluctuations of  $\nu^M$  around its large system limit  $\nu$ . Following Spiliopoulos et al. [28] define

$$\Xi_t^M = \sqrt{M}(\nu_t^M - \nu_t).$$

The signed-measure-valued process  $\Xi^M$  weakly converges to the fluctuation limit  $\bar{\Xi}$  in an appropriate space (in particular the convergence is considered in weighted Sobolev spaces in which the sequence  $\Xi^M$ ,  $M \in \mathbb{N}$  can be shown to be relatively compact; for discussion on this space, as well as the existence and uniqueness of the limiting point, we refer to Sections 7,8 and 9 in Spiliopoulos et al. [28]). We start by deriving an expression for  $\Xi^M_t$ . Some terms in this expression will vanish in the limit of  $M \to \infty$ , and using the tightness of the processes (see Section 8 in Spiliopoulos et al. [28]) and continuity of the operators in the expression for  $\Xi^M$  we can pass to the limit and find the expression that the limiting fluctuation process satisfies.

Subtracting  $\nu_t$  from  $\nu_t^M$  we find

$$\begin{split} d\Xi_t^M(f) &= \left(\nu_t^M(\mathcal{L}^1 f)\Xi_t^M(I) + \nu_t(I)\Xi_t^M(\mathcal{L}^1 f) - \Xi_t^M(\mathcal{L}^2 f) + \Xi_t^M(\mathcal{L}^3 f) + \Xi_t^M(\mathcal{L}^4 f)\right)dt + d\mathcal{M}_t^M(f) \\ &+ \sqrt{M} \frac{1}{M} \sum_{i=1}^M (f(X_t^i + c^i) - f(X_t^i))d\tilde{N}_t - \sqrt{M} \frac{1}{M} \sum_{i=1}^M c^i \frac{\partial f}{\partial x} \tilde{N}_t^i \\ &+ \sqrt{M} \left(\frac{1}{M} \sum_{i=1}^M (f(X_t^i + c^i) - f(X_t^i))\lambda_t^i - \nu_t^M(\mathcal{L}^4 f)\right)dt, \end{split}$$

where the martingale term is defined as

$$\mathcal{M}_t^M(f) = \sqrt{M} \left( \frac{1}{M} \sum_{i=1}^M \int_0^t \sigma^i \partial_x f dW_s^i + \int_0^t \frac{1}{M} \sum_{i=1}^M c^i \frac{\partial f}{\partial x} d\tilde{N}_s^i \right).$$

Using the limiting expressions for the Hawkes jump term and a Taylor approximation from Section 4.1, we have

$$\sqrt{M} \left| \frac{1}{M} \sum_{i=1}^{M} (f(X_t^i + c^i) - f(X_t^i)) - \frac{1}{M} \sum_{i=1}^{M} c^i \frac{\partial f}{\partial x} \right| \le \frac{K^2}{M\sqrt{M}} \left\| \frac{\partial^2 f}{\partial x^2} \right\|. \tag{4.22}$$

Thus one can show by taking the limit  $M \to \infty$ , using (4.22) and Assumption 3.4 that the sequence  $\{\Xi_t^M, t \in [0, T]\}_{M \in \mathbb{N}}$  converges in distribution to the limit point  $\{\Xi_t \in [0, T]\}$  that satisfies

$$\Xi_t(f) = \Xi_0(f) + \int_0^t \left(\nu_s^M(\mathcal{L}^1 f)\Xi_s(I) + \nu_s(I)\Xi_s(\mathcal{L}^1 f) - \Xi_s(\mathcal{L}^2 f) + \Xi_s(\mathcal{L}^3 f) + \Xi_s(\mathcal{L}^4 f)\right) ds + \mathcal{M}_t(f),$$

where  $\{\mathcal{M}_t, t \in [0, T]\}$  is the distribution valued, continuous square integrable martingale with a deterministic quadratic variation to which the sequence  $\{\mathcal{M}_t^M, t \in [0, T]\}_{M \in \mathbb{N}}$  converges in distribution (note: unlike in the LLN cases, the martingale term does not vanish in the CLT scaling case). By a martingale CLT (see 7.1.4 in Ethier and Kurtz [16])  $\mathcal{M}$  is Gaussian. This implies the following second-order approximation  $\nu_t^M \stackrel{d}{\approx} \nu_t + \frac{1}{\sqrt{M}} \Xi_t$ , giving a more accurate approximation for finite banking systems.

# 5 Systemic risk in a large network

In this section we introduce several systemic risk indicators to quantify the risk in our network and to show the particular dependence of the risk on the underlying parameters. We first remark on the difference between the monetary reserve with a Hawkes process and one with an independent Poisson process:

Remark 5.9 (Independent Poisson process versus Hawkes process). Consider an independent Poisson process with intensity  $\mu$ . It is straightforward to see that

$$\bar{\lambda}_t := \mu + \int_0^t \alpha e^{-\beta(t-s)} \bar{\lambda}_s ds \ge \mu,$$

since we assume  $\alpha, \beta \geq 0$ . Therefore, for c < 0 we have that  $Q_1(t) \leq \tilde{Q}_1(t)$ , with  $Q_1$  and  $\tilde{Q}_1$  being the averages from a Poisson jump with intensity  $\lambda_t$  and a jump with intensity  $\mu$  respectively. Thus, in the limit  $M \to \infty$ , using  $\nu^M(I) \to Q_1(t)$ , we have as expected that the Hawkes process increases the default risk in the network.

#### 5.1 Risk indicators

Here we show how one can measure the systemic risk in a large network using the limiting dynamics  $X_t(\mathbf{p})$ . We propose to compute systemic risk in the mean-field model based on the fraction of banks that have transitioned from a normal to a defaulted state. We define the risk indicator as the expected value of the fraction of banks that throughout time  $t \in [0, T]$  have dropped below the default level D,

$$SR^M := \frac{1}{M} \sum_{i=1}^M \mathbb{1}_{\left\{ \min_{0 \le t \le T} X_t^i \le D \right\}}.$$

Note that from Theorem 4.8 we have  $\lim_{M\to\infty} \nu_t^M = \nu_t$  for a continuous function f of  $X_t^i$ . For the indicator function over  $t \in [0,T]$  we consider the approximate relationship to hold

$$\lim_{M \to \infty} \mathrm{SR}^M \approx \mathbb{E} \left[ \mathbb{1}_{\left\{ \min_{0 \le t \le T} X_t(\mathbf{p}) \le D \right\}} \right],$$

in which the average over the indicator function of the M monetary reserve processes is thus replaced by the indicator of the limiting process.

Furthermore, similar to Bo and Capponi [4] we can define the average distance to default as

$$ADD^{M}(t) := \mathbb{E}\left[\frac{1}{M}\sum_{i=1}^{M}X_{t}^{i}\right].$$

Note that  $(\nu_t^M; M \in \mathbb{R})$  is uniformly integrable, i.e. for each  $t \geq 0$ 

$$\sup_{M\in\mathbb{N}}\mathbb{E}\left[\left|\nu_{t}^{M}(I)\right|^{2}\right]<\infty,$$

the proof of which is similar to the proof of Lemma A.1 in Appendix A and Lemma B.2 in Bo and Capponi [4]. Then for the average distance to default indicator we use the following limiting result

$$\lim_{M \to \infty} ADD^M(t) = Q_1(t)$$

with  $Q_1(t)$  as in (4.20). Note that in the case of independent Poisson jumps with intensity  $\lambda$ , the limit of the ADD indicator is given by  $\lim_{M\to\infty} \mathrm{ADD}^M(t) = x + c\lambda t$ . This is in contrast to the case of the Hawkes jumps for which we have  $\lim_{M\to\infty} \mathrm{ADD}^M(t) = x + c \int_0^t \bar{\lambda}_s ds$ .

# 5.2 Numerical results

We set M=300, i.e. sufficiently large, and analyze how our approximation formulas for the various indicators of systemic risk compare to the corresponding Monte-Carlo estimate. The latter is obtained by simulating M interacting processes  $X_t^i$ ,  $i \in I_M$  using an Euler approximation of (3.3).

**Remark 5.10** (Computation of  $\bar{\lambda}_t$ ). Define the partition of [0,T] as  $0 = t_0 < t_1 < ... < t_K = T$  with  $\Delta t := t_i - t_{i-1}$ . Then we approximate the integral in (4.11) as

$$\bar{\lambda}_{t_{i+1}} \approx \bar{\lambda}_{t_i} + \Delta t g(\Delta t) \bar{\lambda}_{t_i},$$

and  $\bar{\lambda}_0 := \mu$ . Using the approximated  $\bar{\lambda}_t$  we compute  $Q_1(t)$  as

$$Q_1(t_{i+1}) \approx Q_1(t_i) + \Delta t c \bar{\lambda}_{t_i},$$

where  $Q_1(0) = x$ .

Table 5.1: Monte Carlo estimates versus the LLN approximation for the systemic risk indicators with  $\mu = 0.01$ ,  $\alpha = 1$ ,  $\beta = 1.2$ , a = 0.5,  $\sigma = 0.5$ ,  $\hat{c} = -0.2$  and D = 0.

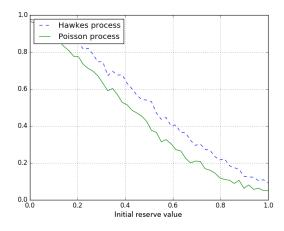
	Monte Carlo		Approximation		
$x_0$	SR	ADD(T)	SR	ADD(T)	
0.002	0.945	0.007	0.949	0.007	
0.1	0.821	0.096	0.816	0.096	
0.2	0.658	0.197	0.652	0.197	
0.5	0.252	0.497	0.261	0.497	
0.8	0.057	0.797	0.058	0.797	
1	0.016	0.998	0.017	0.997	

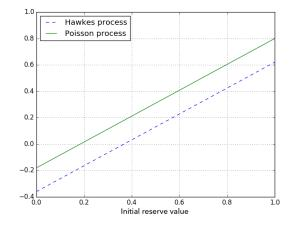
Table 5.2: Monte Carlo estimates versus the LLN approximation for the systemic risk indicators with  $\mu = 0.05$ ,  $\alpha = 1$ ,  $\beta = 1.2$ ,  $\alpha = 0.5$ ,  $\sigma = 0.5$ ,  $\hat{c} = -0.2$  and D = 0.

	Monte Carlo		Approximation		
$x_0$	SR	ADD(T)	SR	ADD(T)	
0.01	0.947	-0.005	0.946	-0.007	
0.1	0.826	0.085	0.830	0.083	
0.2	0.669	0.186	0.653	0.183	
0.5	0.262	0.486	0.269	0.483	
0.8	0.061	0.785	0.061	0.783	
1	0.017	0.985	0.016	0.0.983	

In Table 5.1 and 5.2 we present the results for our approximation and the Monte-Carlo estimates for 5000 simulations, 100 time steps, T=1 and M=300. As expected the systemic risk in the network, as quantified by both SR and ADD, decreases as the initial monetary reserve value increases. Furthermore, a higher mean jump intensity  $\mu$  results in a less stable network. In Figure 5.2 we show the LLN estimates for the systemic risk and the average distance to default for the Hawkes and Poisson process for different values of the initial reserve  $x_0$ . Our claims of the Hawkes process adding an additional default risk in the model are verified also in these numerical results, as the systemic risk indicator for the Hawkes process is considerably larger, while the average monetary reserves are consistently lower than for an independent Poisson process. Therefore, the self- and cross-exciting shock modelled through the Hawkes process is an additional form of contagion in the network, resulting in the network being more prone to a systemic risk event.

Figure 5.1: LLN estimates for the systemic risk (L) and LLN estimates for the average distance to default (R) at time T=1 with  $\mu=0.2$ ,  $\alpha=1.2$ ,  $\beta=1.2$ , a=0.5,  $\sigma=0.5$ , c=-1 and D=0 for a independent Poisson process and the Hawkes process for  $x_0 \in [0,1]$ 

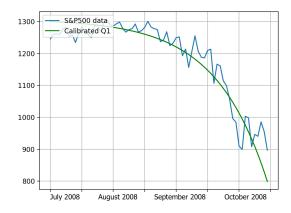


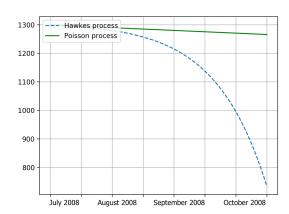


#### 5.2.1 Calibrating the model

Calibration of the model considered in (3.3) with heterogeneous coefficients, in particular for the large banking system, is a complex task. In Aït-Sahalia et al. [1] the authors considered a calibration for a Hawkes diffusion model used to model asset returns and developed method of moments estimates for the parameters of the model. Even after making simplifying assumptions on the intensity, the model was fitted only on pairs of assets. The calibration of the mean-field SDE with Hawkes jumps for a large number of banks is therefore besides the scope of this paper and left for further research. However, the limiting expression derived in Section 4.2 can be used to derive a simple and efficient way of calibrating the model. In particular, we can calibrate the average distance to default given by  $Q_1(t)$  in (4.19) by fitting it to an average of a sufficiently large number of assets, resulting in the calibrated parameters  $x, c, \mu, \alpha$  and  $\beta$ . In particular, consider the asset price as a proxy for the monetary reserve process and consider the average of the components of the S&P500 index over the period of 2008-07-14 until 2008-10-21. Calibrating the deterministic expression for  $Q_1(t)$  to the actual average distance to default we obtain the following set of parameters:  $\mu = 0.3, x = 1300,$  $\alpha = 0.07$ ,  $\beta = 0.11$  and c = -1.6. It can be argued that the assumption of regularity of the parameters in the limit (see Assumption 3.4) is too strong and disenables calibrating to actual excitation. Nevertheless. using this simple and efficient way of calibrating the model, we see from the left-hand side of Figure 5.2 that contagion is sufficiently captured; in particular note that the Poisson process is unable to model the necessary contagion as seen from the right-hand side of Figure 5.2, while the SDE with the Hawkes process provides a much better fit.

Figure 5.2: Calibrated model for  $Q_1$  on the S&P500 data showing excitation effects (L) and the average of 5000 simulated SDE paths of  $X_t(\mathbf{p})$  (R)





# 6 Conclusion

In this paper we have studied the effects of considering an additional self-exciting and clustering shock that impacts the monetary reserve or asset value of the nodes of the interbank system. The nodes are assumed to interact through the drift, and additionally are subjected to a Hawkes-distributed shock. In this way the jump activity varies over time resulting in jump clustering and the shocks propagate through the network in a contagious manner. This allows us to model both default propagation due to interbank loans as well as propagation due to linked balance sheets and financial acceleration. We started with a numerical analysis of the interbank model in which we showed that the Hawkes jumps results in a non-negligible tail-probability of multiple defaults occurring at the same time. We then considered the effects of the Hawkes process in a mean-field interaction model for the monetary reserve process and derived a weak convergence of the empirical mean to a measure whose underlying process reflects the Hawkes process through a time-dependent drift term. Finally we defined several risk indicators and their LLN approximations which can be used for quantifying the risk in large systems and showed that the LLN estimates perform accurately compared to Monte-Carlo simulations. We conclude that the clustering Hawkes jumps result in an additional and important source of default propagation in the network and should not be ignored.

# Acknowledgements

This research is supported by the European Union in the the context of the H2020 EU Marie Curie Initial Training Network project named WAKEUPCALL.

# A Proofs

The next Lemma is a boundedness result of the moment estimate of the log-monetary reserve process.

**Lemma A.1.** For n = 1, 2 and  $T \ge 0$  we have

$$\sup_{0 \le t \le T, \ M \in \mathbb{N}} \frac{1}{M} \sum_{i=1}^{M} \mathbb{E}\left[\left|X_{t}^{i}\right|^{n}\right] < +\infty.$$

*Proof.* Let  $n \in \{1, 2\}$ . Recall the constant  $C_p$  bounding the parameters  $(p^i, X_0^i)$  from assumption 3.4. From Itô's formula we have

$$\begin{split} \mathbb{E}\left[|X_t^i|^n\right] = & \mathbb{E}\left[|X_0^i|^n\right] + a^i \mathbb{E}\left[\int_0^t n|X_s^i|^{n-1}(\bar{X}_s - X_s^i)ds\right] + \frac{1}{2}(\sigma^i)^2 \mathbb{E}\left[\int_0^t n(n-1)|X_s^i|^{n-2}\right] \\ & + \sigma^i \mathbb{E}\left[\int_0^t n|X_s^i|^{n-1}dW_s^i\right] + \mathbb{E}\left[\int_0^t \left[|X_s^i + c^i|^n - |X_s^i|^n\right]dN_s^i\right]. \end{split}$$

Using Young's inequality we have

$$a^{i}nX_{t}^{i^{n-1}}\bar{X}_{t} - a^{i}n|X_{t}^{i}|^{n-1}X_{t}^{i} \leq a^{i}\frac{n}{M}\sum_{k=1}^{M}|X_{t}^{i}|^{n-1}|X_{t}^{k}| - a^{i}n|X_{t}^{i}|^{n}$$

$$\leq C_{p}\frac{1}{M}\sum_{k=1}^{M}|X_{t}^{k}|^{n} + (2n-1)C_{p}|X_{t}^{i}|^{n}.$$

Applying Young's inequality twice yields

$$\frac{n(n-1)}{2}(\sigma^i)2|X_t^i|^{n-2} \le \frac{n(n-1)}{2}\left(\frac{n-2}{n-1}|X_t^i|^{n-1} + \frac{1}{n-1}(\sigma^i)^{2n}\right)$$

$$\leq \frac{n(n-1)}{2} \left( \frac{n-2}{n} |X_t^i|^n + \frac{1}{n} + \frac{1}{n-1} C_p \right).$$

Finally, using Young's inequality and Proposition 2.3 there exists a constant  $C_n$  independent of M such that

$$\begin{split} \mathbb{E}\left[\int_0^t \left[|X_s^i + c^i|^n - |X_s^i|^n\right] dN_s^i\right] &= \mathbb{E}\left[\int_0^t \left[|X_s^i + c^i|^n - |X_s^i|^n\right] \lambda_s^i ds\right] \\ &\leq \frac{1}{2} \mathbb{E}\left[\int_0^t |c^i X_s^i|^{2(n-1)} + |c^i|^{2n} ds\right] + \frac{1}{2} \mathbb{E}\left[\int_0^t (\lambda_s^i)^2 ds\right] \\ &\leq C_n (1 + \mathbb{E}\left[\int_0^t |X_s^i|^n ds\right]. \end{split}$$

The statement then follows from applying Gronwall's Lemma and the fact that the limiting constants are independent of M.

In order to conclude weak convergence of the empirical measure  $\nu_t^M$  to  $\nu_t$  we need to determine the limiting martingale problem (as done in Section 4.1), show uniqueness of the limit point and its existence (i.e. tightness of the sequence of measure-valued processes). We provide here a sketch of the proof for the latter. We have to prove that the sequence of measure-valued processes  $\{\nu^M\}_{M\in\mathbb{N}}$  defined by (4.5) are relatively compact when viewed as a sequence of random processes on the Skorokhod space  $D_S([0,\infty])$ , the collection of càdlàg functions from  $[0,\infty)$  to S. This is necessary to ensure that the laws of  $\nu^M$  have at least one limit point (see also Chapter 2 and 3 of Ethier and Kurtz [16]). The complication arising from using a Hawkes process is the feedback loop in the intensity, however due to Theorem 4.6 we know that the intensity is bounded and thus the system will not explode. The relative compactness will be implied by the following two Lemmas: Lemma A.2 on compact containment and Lemma A.3 on the regularity of the  $\nu^M$ 's.

**Lemma A.2.** For every T>0 and any smooth function  $f\in C^{\infty}(\mathcal{O})$ , we have

$$\lim_{m \to \infty} \sup_{M \in \mathbb{N}} \mathbb{P} \left( \sup_{0 \le t \le T} |\nu^M_t(f)| \ge m \right) = 0.$$

*Proof.* From (4.8) we have the following decomposition

$$\nu_t^M(f) = \nu_0^M(f) + A_t^M + B_t^M + C_t^M + D_t^M, \tag{1.23}$$

where we have defined

$$A_{t}^{M} := \frac{1}{M} \int_{0}^{t} \sum_{i=1}^{M} a^{i} \partial_{x} f(X_{s}^{i}) (\nu_{s}^{M}(I) - X_{s}^{i}) ds,$$

$$B_{t}^{M} := \frac{1}{2M} \int_{0}^{t} \sum_{i=1}^{M} (\sigma^{i})^{2} \partial_{xx} f(X_{s}^{i}) ds,$$

$$C_{t}^{M} := \frac{1}{M} \int_{0}^{t} \sum_{i=1}^{M} (\sigma^{i} \partial_{x} f(X_{s}^{i}) dW_{s}^{i}),$$

$$D_{t}^{M} := \int_{0}^{t} \left[ \frac{1}{M} \sum_{i=1}^{M} (f(X_{s}^{i} + c^{i}) - f(X_{s-}^{i})) \right] dN_{s}^{i}.$$

$$(1.24)$$

Then we need to bound  $\mathbb{E}\left[\sup_{0\leq t\leq T}|(\cdot)_t^M|\right]$  for each of the terms defined above. Denote for  $f\in C^\infty(\mathcal{O})$  the supremum norm with  $||f||=\sup_{(p,x)\in\mathcal{O}}|f(p,x)|$ . We will use the dominating constant  $C_p$  from assumption 3.4. For  $A_t^M$ ,  $B_t^M$ ,  $C_t^M$  the estimates are similar to Bo and Capponi [4] and we omit the details here and just give the estimates

$$\mathbb{E}\left[\sup_{0 \le t \le T} |A_t^M|\right] \le C_p \left\| \frac{\partial f}{\partial x} \right\| \int_0^T \frac{1}{M} \sum_{i=1}^M \mathbb{E}\left[|X_s^i|^2\right] ds + C_p \left\| \frac{\partial f}{\partial x} \right\|,$$

$$\mathbb{E}\left[\sup_{0 \le t \le T} |B_t^M|\right] \le \frac{C_p}{2} \left\| \frac{\partial^2 f}{\partial x^2} \right\| T,$$

$$\mathbb{E}\left[\sup_{0 \le t \le T} |C_t^M|\right] \le C_T C_p \left\| \frac{\partial f}{\partial x} \right\| (T+1).$$

Then we have by the mean-value theorem and using Proposition 2.3 which implies the existence of a constant  $C_{\lambda}$  such that  $\mathbb{E}[\lambda_t^i] < C_{\lambda}$  that

$$\mathbb{E}\left[\sup_{0\leq t\leq T}|D_t^M|\right] \leq \sum_{i=1}^M \mathbb{E}\left[\int_0^T \frac{1}{M}|f(X_s^i+c^i) - f(X_{s-}^i)|dN_s^i\right]$$
$$\leq \left\|\frac{\partial f}{\partial x}\right\| \frac{1}{M} \sum_{i=1}^M c^i \int_0^T \mathbb{E}[\lambda_s^i]ds$$
$$\leq \left\|\frac{\partial f}{\partial x}\right\| C_p C_\lambda T.$$

Using Lemma A.1, we can find a positive constant C such that

$$\sup_{M \in \mathbb{N}} \mathbb{E} \left[ \sup_{0 \le t \le T} \left| \nu_t^M(f) \right| \right] < C.$$

Define  $\mathbb{E}_t[\cdot] := \mathbb{E}[\cdot|\mathcal{F}_t].$ 

**Lemma A.3.** Let  $h(x,y) = |x-y| \wedge 1$  for any  $x,y \in \mathbb{E}$ . Then there exists a positive random variable  $H_M(\gamma)$  with  $\lim_{\gamma \to 0} \sup_{M \in \mathbb{N}} \mathbb{E}[H_M(\gamma)] = 0$  such that for all  $0 \le t \le T$ ,  $0 \le u \le \gamma$  and  $0 \le v \le \gamma \wedge 1$ , we have

$$\mathbb{E}_t\left[h^2(\nu_{t+u}^M(f),\nu_t^M(f))h^2(\nu_t^M(f),\nu_{t-v}^M(f)\right] \leq \mathbb{E}_t[H_M(\gamma)],$$

where the function  $f \in C^{\infty}(\mathcal{O})$ .

*Proof.* We have from (1.23)

$$(\nu^{M}_{t+u} - \nu^{M}_{t})(f) = A^{M}_{t+u} - A^{M}_{t} + B^{M}_{t+u} - B^{M}_{t} + C^{M}_{t+u} - C^{M}_{t} + \mathcal{M}^{M}_{t+u} - \mathcal{M}^{M}_{t} + P^{M}_{t+u} - P_{t},$$

where  $A_t^M$ ,  $B_t^M$ ,  $C_t^M$  are defined in (1.24) and

$$\mathcal{M}_{t}^{M} := \int_{0}^{t} \left[ \frac{1}{M} \sum_{i=1}^{M} (f(X_{s}^{i} + c^{i}) - f(X_{s-}^{i})) \right] d\tilde{N}_{s}^{i},$$

$$P_t^M := \int_0^t \left[ \frac{1}{M} \sum_{i=1}^M (f(X_s^i + c^i) - f(X_{s-}^i)) \right] \lambda_s^i ds,$$

where we have used the fact that the compensated counting process  $\tilde{N}_t^i := N_t^i - \int_0^t \lambda_s^i ds$  is a  $\mathcal{F}_t$ -local martingale. We have

$$h^{2}\left(\nu_{t+u}^{M}(f),\nu_{t}^{M}(f)\right) \leq 16\left[\left|A_{t+u}^{M}-A_{t}^{M}\right|^{2}+\left|B_{t+u}^{M}-B_{t}^{M}\right|^{2}+\left|C_{t+u}^{M}-C_{t}^{M}\right|^{2}\right. \\ +\left|\mathcal{M}_{t+u}^{M}-\mathcal{M}_{t}^{M}\right|^{2}+\left|P_{t+u}^{M}-P_{t}^{M}\right|^{2}\right].$$

Let  $0 \le u \le \gamma$ . For the bounds on the first three differences we refer to Lemma 3.5 in Bo and Capponi [4]. For the fourth difference, using the martingale property and Itô Isometry for the martingale  $(\mathcal{M}_t^M)$  with quadratic variation  $[\tilde{N}_t, \tilde{N}_t] = N_t$ , the mean-value theorem, Assumption 3.4 and Proposition 2.3, and the bound (6.1) in Giesecke et al. [17] we find

$$\begin{split} \mathbb{E}_t \left[ \left| \mathcal{M}^M_{t+u} - \mathcal{M}^M_t \right|^2 \right] &= \mathbb{E}_t \left[ \left| \mathcal{M}^M_{t+u} \right|^2 - \left| \mathcal{M}^M_t \right|^2 \right] \\ &= \sum_{i=1}^M \mathbb{E}_t \left[ \int_t^{t+u} \frac{1}{M} \left| f(X^i_s + c^i) - f(X^i_{s-}) \right|^2 dN^i_s \right] \\ &= \sum_{i=1}^M \mathbb{E}_t \left[ \int_t^{t+u} \frac{1}{M} \left| f(X^i_s + c^i) - f(X^i_{s-}) \right|^2 \lambda^i_s ds \right] \\ &\leq C_p \left\| \frac{\partial f}{\partial x} \right\|^2 \frac{1}{M} \sum_{i=1}^M \mathbb{E}_t \left[ \int_t^{t+u} \lambda^i_s dt \right] \\ &\leq C_p \frac{1}{2} \left\| \frac{\partial f}{\partial x} \right\|^2 \gamma^{\frac{1}{4}} \frac{1}{M} \sum_{i=1}^M \mathbb{E} \left[ 1 + \int_0^T (\lambda^i_s)^2 dt \right]. \end{split}$$

With the mean-value theorem and Assumption 3.4 we find

$$\begin{aligned} \left| P_{t+u}^{M} - P_{t}^{M} \right| &= \left| \sum_{i=1}^{M} \int_{t}^{t+u} \left[ \frac{1}{M} (f(X_{s}^{i} + c^{i}) - f(X_{s-}^{i})) \right] \lambda_{s}^{i} ds \right| \\ &\leq C_{p} \left\| \frac{\partial f}{\partial x} \right\| \frac{1}{M} \sum_{i=1}^{M} \int_{t}^{t+u} |\lambda_{s}^{i}| ds \\ &\leq C_{p} \frac{1}{2} \left\| \frac{\partial f}{\partial x} \right\| \gamma^{\frac{1}{4}} \frac{1}{M} \sum_{i=1}^{M} \left( 1 + \int_{0}^{T} (\lambda_{s}^{i})^{2} dt \right). \end{aligned}$$

Then using Lemma A.1 and Proposition 2.3 we can finish the proof.

Then if uniqueness of the limit point  $\nu_t$  holds (see e.g. the proof of Lemma C.1 in [4]), we can thus conclude that the sequence  $\nu_t^M$  converges weakly to the limit point  $\nu_t$  and we thus conclude that weak convergence holds.

# References

[1] Yacine Aït-Sahalia, Julio Cacho-Diaz, and Roger Laeven. Modeling financial contagion using mutually exciting jump processes. *Journal of Financial Economics*, 117:585–606, 2015.

- [2] Emmanuel Bacry and Jean-François Muzy. First-and second-order statistics characterization of Hawkes processes and non-parametric estimation. *IEEE Transactions on Information Theory*, 62(4):2184–2202, 2016.
- [3] Emmanuel Bacry, Iacopo Mastromatteo, and Jean-François Muzy. Hawkes processes in finance. Market Microstructure and Liquidity, 1(01), 2015.
- [4] Lijun Bo and Agostino Capponi. Systemic risk in interbanking networks. SIAM Journal on Financial Mathematics, 6(1):386–424, 2015.
- [5] Pierre Brémaud and Laurent Massoulié. Stability of nonlinear Hawkes processes. The Annals of Probability, pages 1563–1588, 1996.
- [6] Nick Bush, Ben M Hambly, Helen Haworth, Lei Jin, and Christoph Reisinger. Stochastic evolution equations in portfolio credit modelling. SIAM Journal on Financial Mathematics, 2(1):627–664, 2011.
- [7] Agostino Capponi and Martin Larsson. Price contagion through balance sheet linkages. Review of Asset Pricing Studies, 5:227-253, 2015.
- [8] Rene Carmona, Jean-Pierre Fouque, and Li-Hsien Sun. Mean field games and systemic risk. *Communications in Mathematical Sciences*, 13:911–933, 2015.
- [9] Chen Chen, Garud Iyengar, and Ciamac C Moallemi. Asset-based contagion models for systemic risk. Operations Research, 2014.
- [10] Rama Cont, Amal Moussa, and Edson Santos. Network Structure and Systemic Risk in Banking Systems. Cambridge University Press, 2013.
- [11] Theodore J Cox, Andreas Greven, and Tokuzo Shiga. Finite and infinite systems of interacting diffusions. Probability theory and related fields, 103(2):165–197, 1995.
- [12] Jakša Cvitanić, Jin Ma, and Jianfeng Zhang. The law of large numbers for self-exciting correlated defaults. Stochastic Processes and their Applications, 122(8):2781–2810, 2012.
- [13] Daryl J Daley and David Vere-Jones. An introduction to the theory of point processes: Volume II: General theory and structure. Springer Science & Business Media, 2007.
- [14] Sylvain Delattre, Nicolas Fournier, Marc Hoffmann, et al. Hawkes processes on large networks. *The Annals of Applied Probability*, 26(1):216–261, 2016.
- [15] Eymen Errais, Kay Giesecke, and Lisa R. Goldberg. Affine point processes and portfolio credit risk. SIAM J. Financial Math., 1:642–655, 2010.
- [16] Stewart N Ethier and Thomas G Kurtz. Markov Processes: Characterization and Convergence. John Wiley and Sons, 1986.

- [17] Kay Giesecke, Konstantinos Spiliopoulos, and Richard Sowers. Default clustering in large portfolios: Typical events. *The Annals of Applied Probability*, (1):348–385, 2013.
- [18] Kay Giesecke, Konstantinos Spiliopoulos, Richard B Sowers, and Justin A Sirignano. Large portfolio asymptotics for loss from default. *Mathematical Finance*, 25(1):77–114, 2015.
- [19] Paul Glasserman and H Peyton Young. How likely is contagion in financial networks? *Journal of Banking*, 50:383–399, 2015.
- [20] Ben Hambly and Nikolaos Kolliopoulos. Stochastic evolution equations for large portfolios of stochastic volatility models. arXiv preprint arXiv:1701.05640, 2017.
- [21] Alan G Hawkes. Point spectra of some mutually exciting point processes. J. R. Statist. Soc. B, 33: 438–443, 1971.
- [22] Noboyuki Ikeda and Shinzo Watanabe. Stochastic Differential Equations and Diffusion Processes. North Holland, 1981.
- [23] Sergey Nadtochiy and Mykhaylo Shkolnikov. Particle systems with singular interaction through hitting times: application in systemic risk modeling. arXiv preprint arXiv:1705.00691, 2017.
- [24] Yosihiko Ogata. On Lewis' simulation method for point processes. *IEEE Transactions on Information Theory*, 27(1):23–31, 1981.
- [25] Ser-Huang Poon, Michael Rockinger, and Jonathan Tawn. Extreme value dependence in financial markets: Diagnostics, models, and financial implications. *The Review of Financial Studies*, 17(2): 581–610, 2003.
- [26] Justin Sirignano and Kay Giesecke. Risk analysis for large pools of loans. 2015.
- [27] Justin A Sirignano, Gerry Tsoukalas, and Kay Giesecke. Large-scale loan portfolio selection. *Operations Research*, 64(6):1239–1255, 2016.
- [28] Konstantinos Spiliopoulos, Justin A Sirignano, and Kay Giesecke. Fluctuation analysis for the loss from default. *Stochastic Processes and their Applications*, 124(7):2322–2362, 2014.